
FLATEXDEGIRO AG | 25 JULY 2023

H12023 PRELIMINARY RESULTS





(Disclaimer)

H12023 - Premliminary Results

This release contains preliminary information that is subject to change and that is not intended to be complete.

Non-IFRS measures (APMs)

This presentation includes non-IFRS measures, including Adjusted EBITDA. These measures are alternative performance measures as defined by th European Securities and Markets Authority ("ESMA"). flatexDEGIRO presents these non-IFRS measures as (i) they are used by its management to measure performance, including in presentations to the Management Board and Supervisory Board members and as a basis for strategic planning and forecasting; and (ii) they represent measures that flatexDEGIRO believes are widely used by certain investors, securities analysts and other parties as supplemental measures of operating and financial performance. These non-IFRS measures may not be comparable to other similarly titled measures of other companies and have limitations as analytical tools and should not be considered as a substitute for analysis of flatexDEGIRO's operating results as reported under IFRS. Non-IFRS measures are not a measurement of flatexDEGIRO's performance or liquidity under IFRS and should not be considered as alternatives to consolidated net profit or any other performance measure derived in accordance with IFRS or other generally accepted accounting principles or as alternatives to cash flow from operating, investing or financing activities.

Forward-looking statements

This release may contain forward-looking statements and information, which may be identified by formulations using terms such as "expects", "aims", "anticipates", "intends", "plans", "believes", "seeks", "estimates" or "will". Such forward-looking statements are based on our current expectations and certain assumptions, which may be subject to variety of risks and uncertainties. The results actually achieved by flatexDEGIRO AG may substantially differ from these forward-looking statements. flatexDEGIRO assumes no obligation to update these forward-looking statements or to correct them in case of developments, which differ from those anticipated.



BaFin Update

Significant progress DEGIRO Credit Risk Mitigation Techniques (CRMT)

- New automated process developed and implemented
- All documentation delivered to Special Commissioner for due diligence
- Aiming to mitigate CRMT findings in 2023

Parallel processing of other findings

- over 90% of all related vacant positions filled already
- focus on mitigating residual findings

SREP capital requirement lowered by 75 bps

- Bank-specific capital requirements for flatexDEGIRO Group specified in the regular Supervisory Review and Evaluation Process (SREP) lowered by 75 basis points from 5.00 percent to 4.25 percent, based on the relevant specifications of the calculation methodology
- SREP capital requirements for flatexDEGIRO Bank AG at 2.25 percent



EU Council & Parliament agree on a ban on 'payment for order flow' (PFOF) defined as "payments for forwarding client orders to certain trading platforms"

New rules amending Markets in Financial Instruments Regulation (MiFiR) expected to apply from 1 January 2024

- Consolidation of the text of the provisional political agreement
- Formal adoption by both the Council and the Parliament

Agreement allows member states to temporarily exempt investment firms, if:

- Practice of PFOF already existed in the member state
- PFOF is only provided to clients in that member state
- However, this practice must be phased out by 30 June 2026

Further discussions regarding "Retail Investment Strategy" pending

AGM approved expension of Supervisory Board and elects Britta Lehfeldt

Supervisory Board




Martin Korbmacher
Chair



Stefan Müller

Deputy Chair



Britta Lehfeldt Member



Herbert Seuling
Member



Aygül Özkan Member

Short CV Britta Lehfeldt

- Over 20 years of experience in the financial industry gathered at Deutsche Bank (Deutsche Bank 24 AG, DB Privat- und Geschäftskunden AG, DB Privat- und Firmenkunden AG)
- Various leadership roles with international experience (Germany, India and Turkey)
- Most recently as Global Chief Operating Officer of the Technology, Data and Innovation Division
- Previously responsible for HR, Legal, AFC/AML, Compliance and Security & Governance Office as Member of the Management Board of DB Privat- und Firmenkundenbank AG

Business Highlights



Adjustment of commissions at DEGIRO for US trades and local trades* to 1 EUR (+1 EUR handling fee), effective mid-May 2023

* in Spain, Portugal, Italy and France

Adjustment of margin loan rates at DEGIRO by 50-100 bps, effective July 2023



J.P. Morgan new "Platinum" ETP-Partner at flatex



B2B customer Whitebox



Awarded best stock broker in Spain (Rankia) for the 7th consecutive time

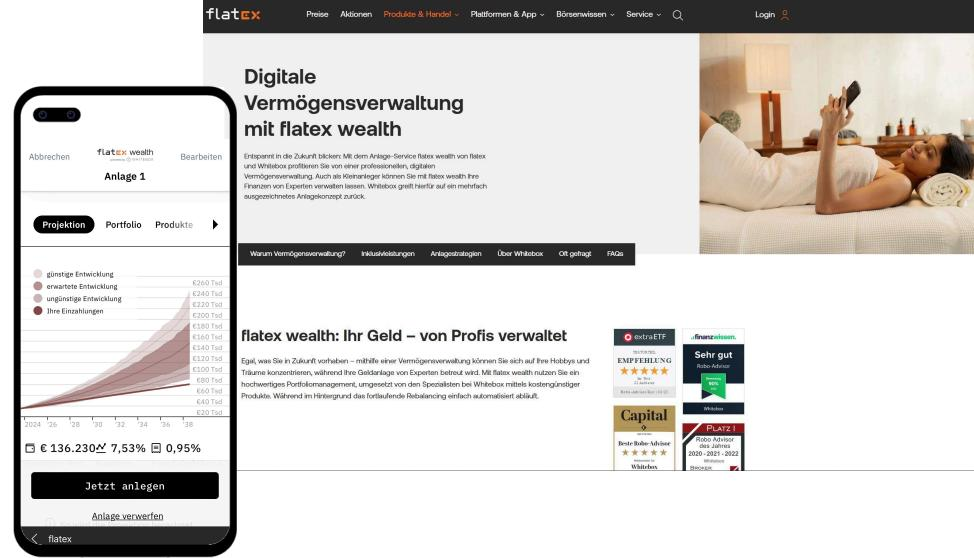
Digital wealth management with "flatex wealth" launched

Partnership with Whitebox started at flatex Germany in July 2023

- Supplementing current customer offering
- Four investment strategies:
 Global / Global Green /
 Value / Value Green
- Recurring, AUM-based revenue model
- Management fees between 35bps and 95bps (plus product costs), to be shared between partners

Customer benefits

- Access to online broker and wealth manament via single (flatex) app
- Simplified onboarding process
- Use of flatex cash account
- Investment alternative for "undecided" customers





Financial deep dive



Trading activity follows seasonal patterns, still on low levels



Ongoing improvement of monetarization

%

Positive impact from higher interest rates



Continuous net cash inflows



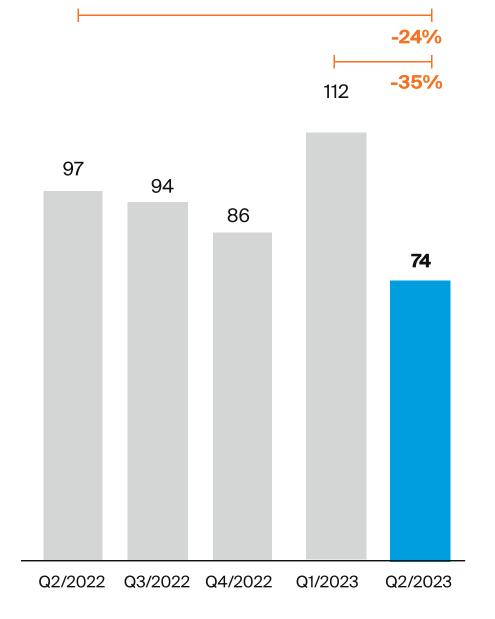
Approx. € 9 m of nonrecurring expenses digested in H1 2023



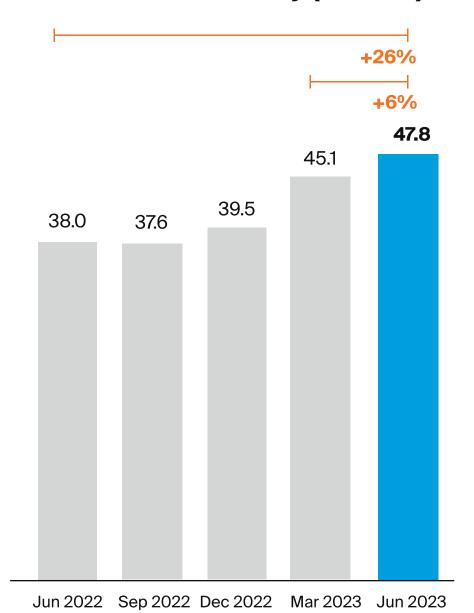
Marketing significantly lower in Q2 2023, further reductions in H2/2023

Commercial performance

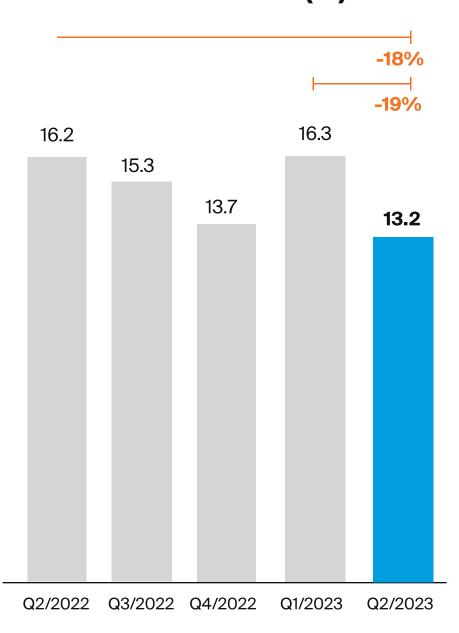
Gross customer additions (k)



Assets under Custody (bn EUR)



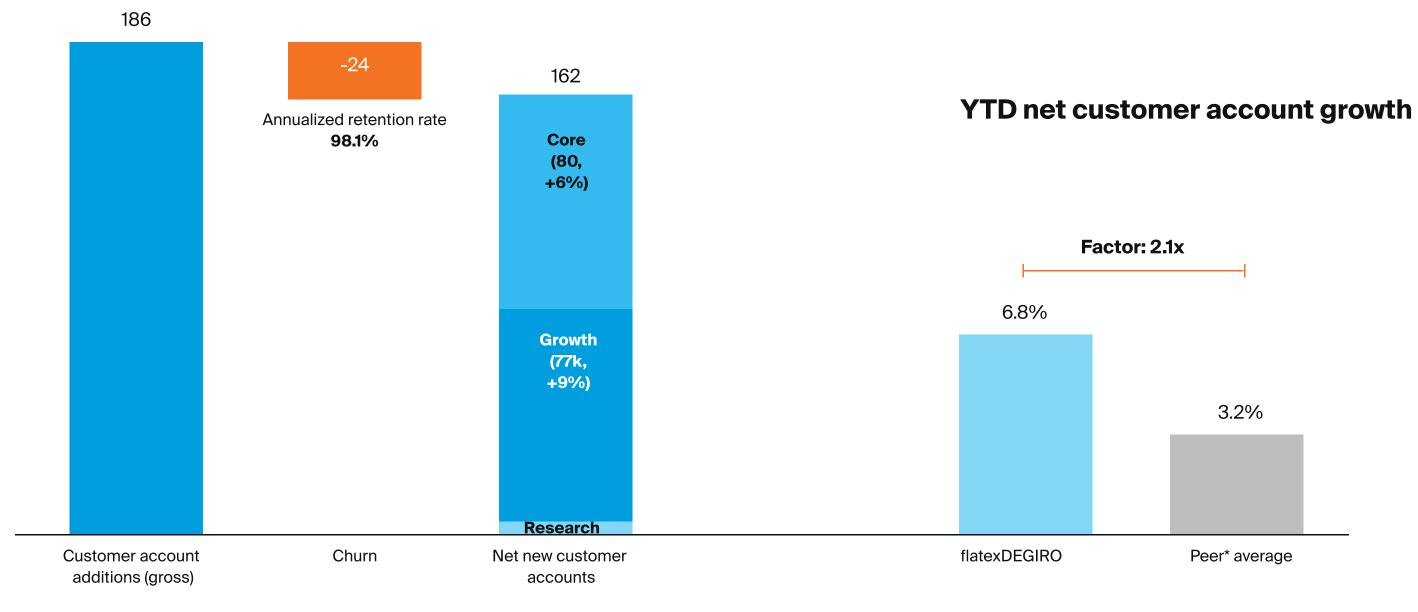
Settled transactions (m)





Customer growth & retention H1 2023

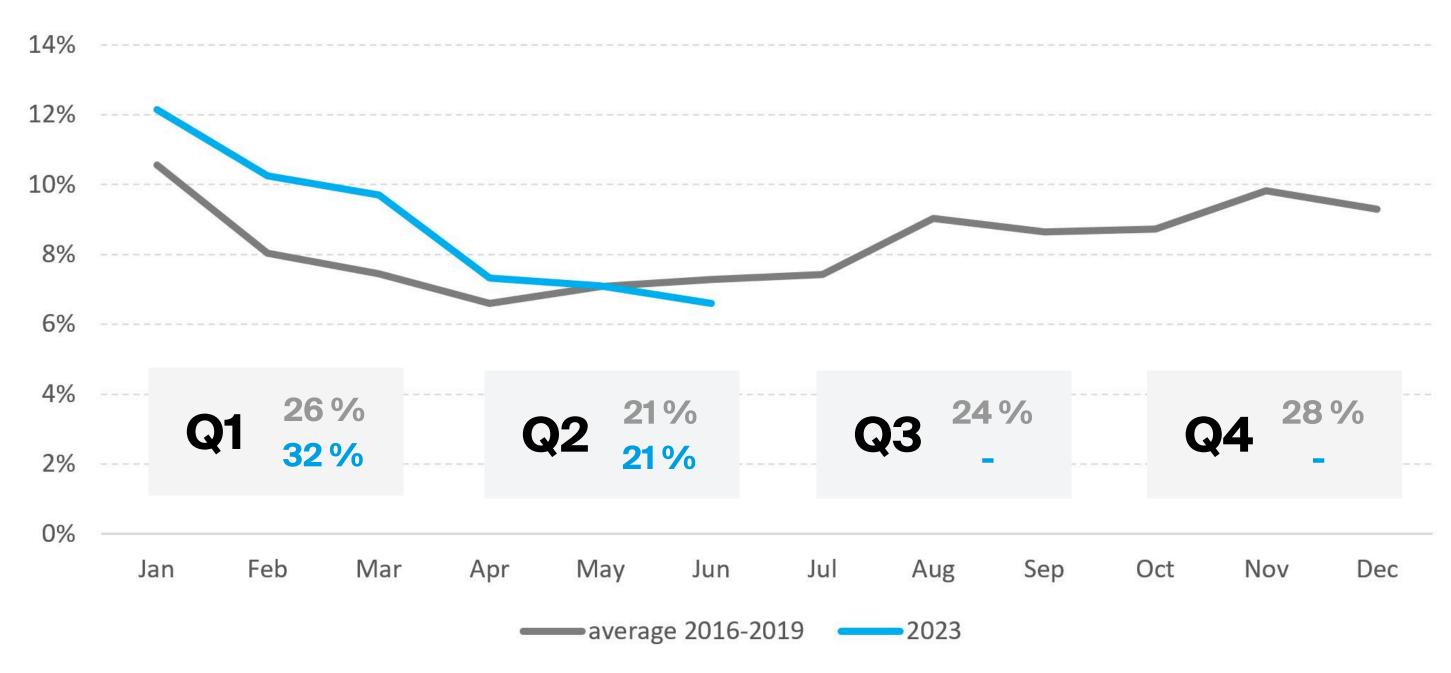
Additional customer accounts H1 2023 in k



^{*} Peer average Jan-Jun 2023 includes Avanza, Nordnet, Fineco, Hargreaves Lansdown

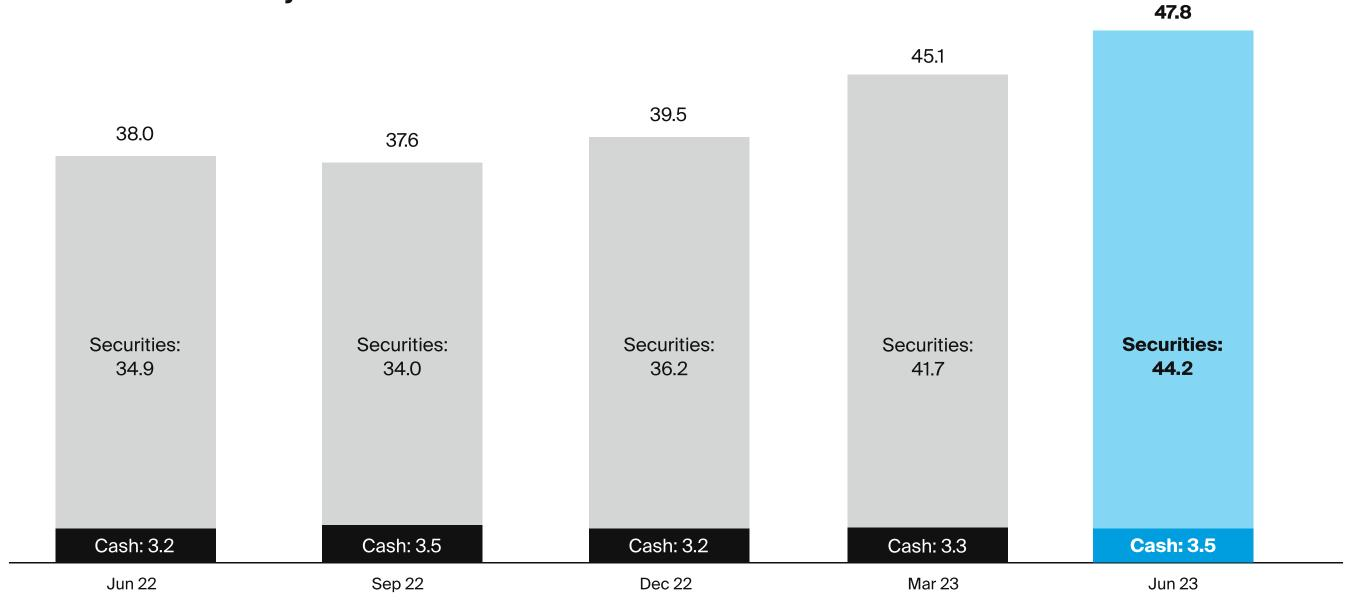


Relative share of customer account growth per month follows seasonal patterns (compared to average of 2016-2019)



Development of Assets under Custody

Assets under custody in € bn

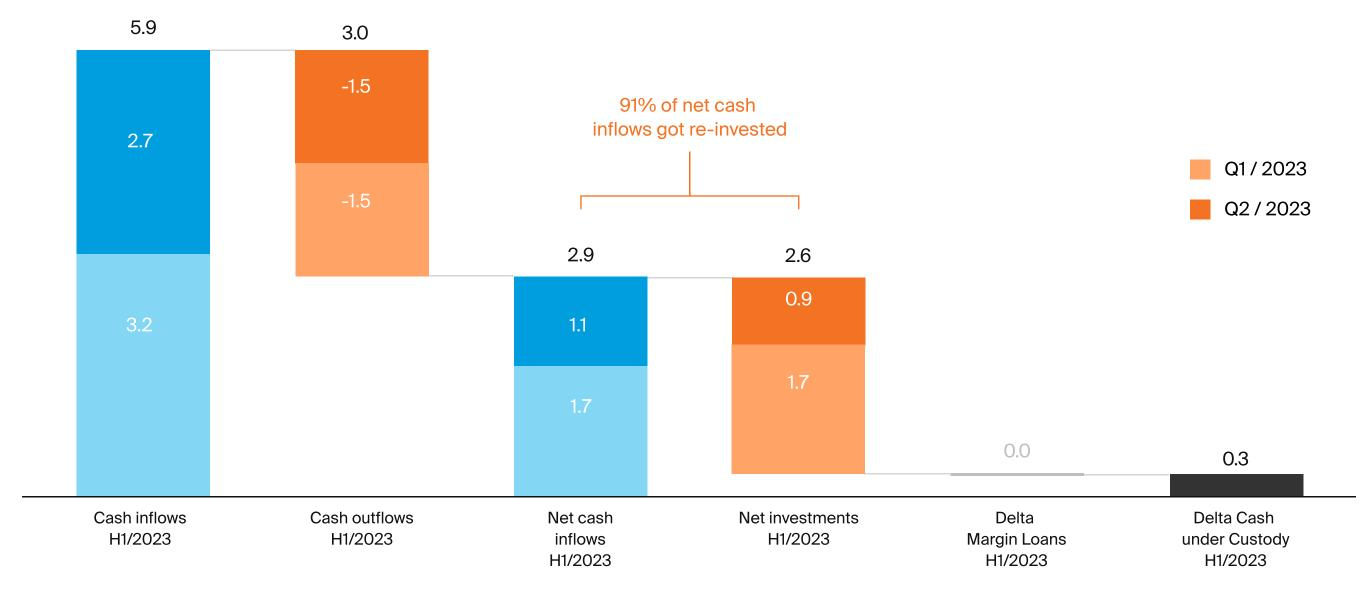




Net cash inflows of € 2.9 bn, of which > 90% invested

Positive monthly net inflows continuing

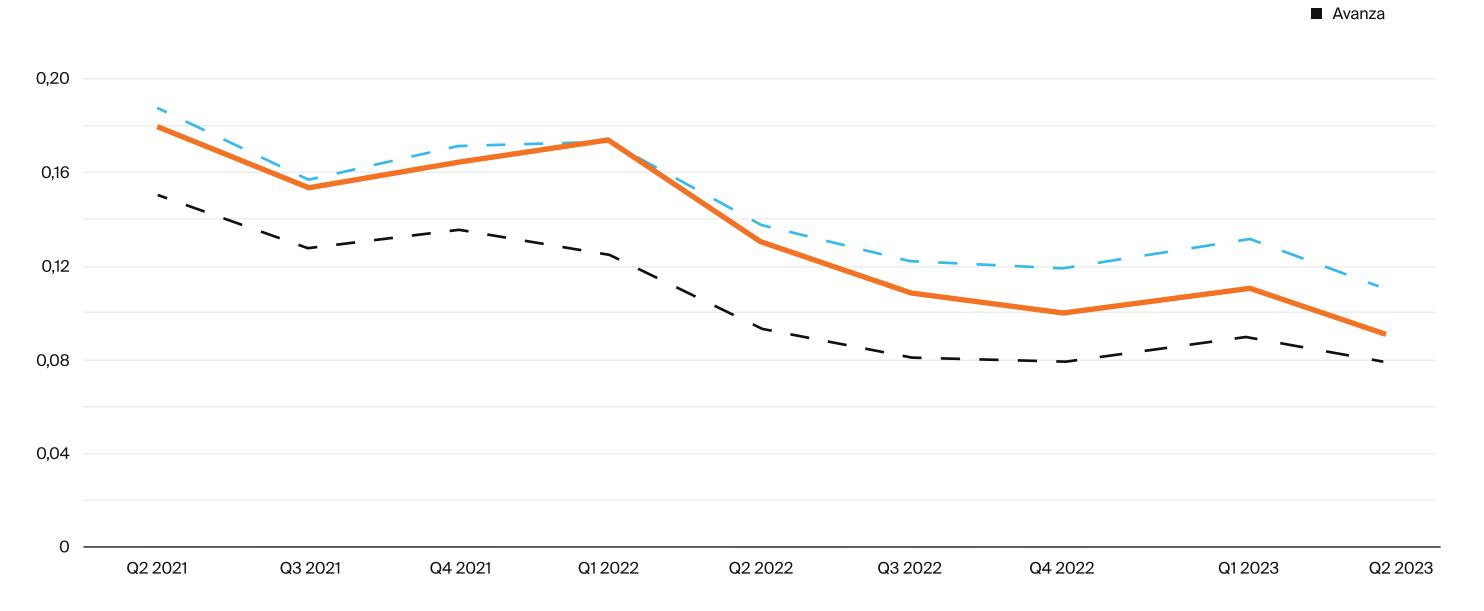






Comparable trading activity across the industry

DARTs* per customer account



^{*} Nordnet, Avanza: based on Monthly statistics published by the companies flatexDEGIRO: excluding days where markets in the US/Germany/Netherlands are closed

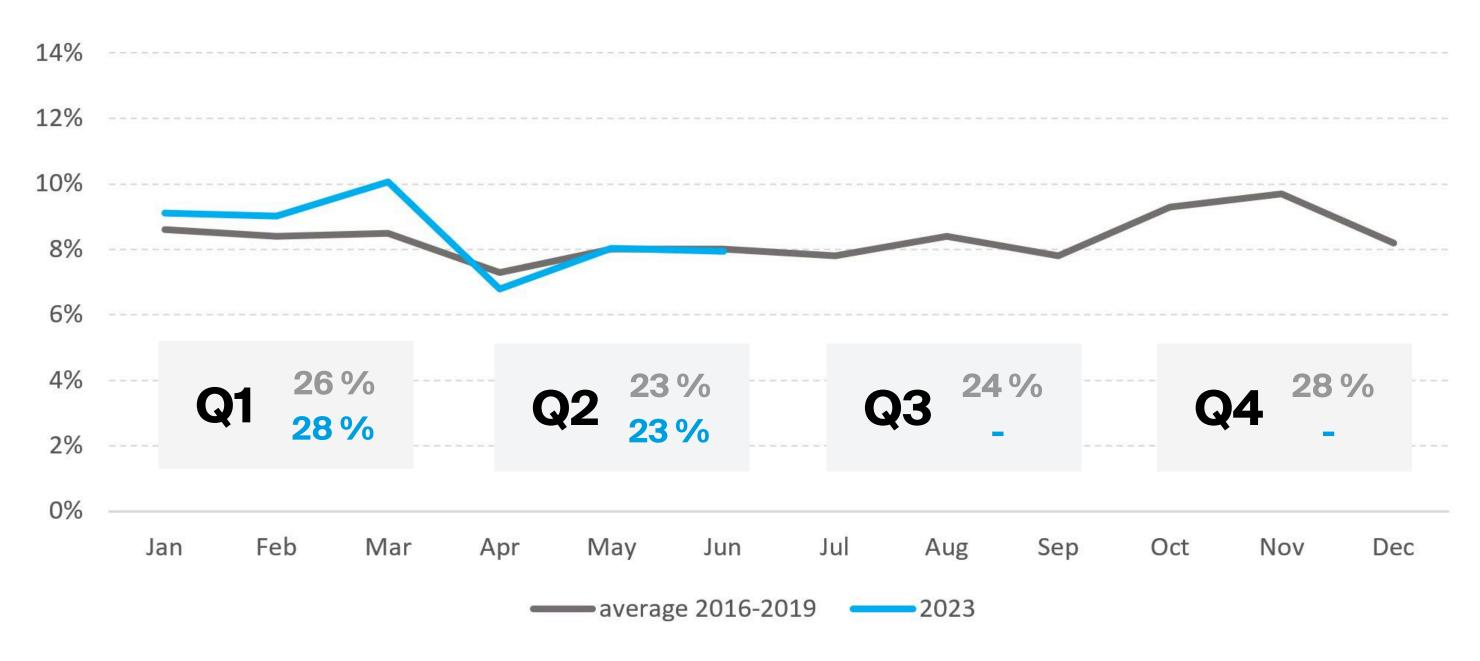


flatexDEGIRO

Nordnet

Relative share of settled trades per month follows seasonal patterns

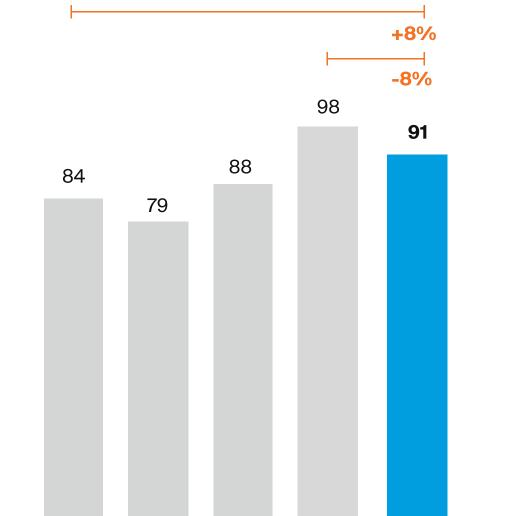
(compared to average of 2016-2019)



Revenue split

Q2/2022 Q3/2022 Q4/2022

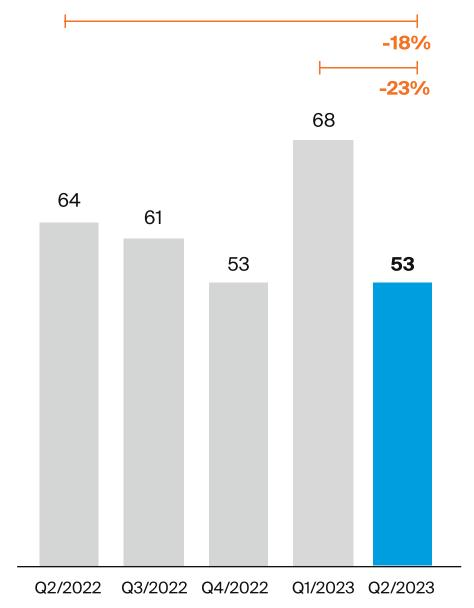
Adjusted* Revenues (m EUR)



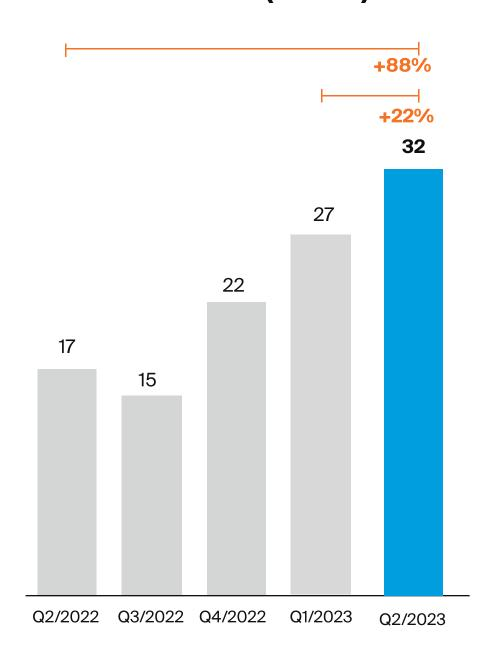
Q1/2023

Q2/2023

Commission income (m EUR)



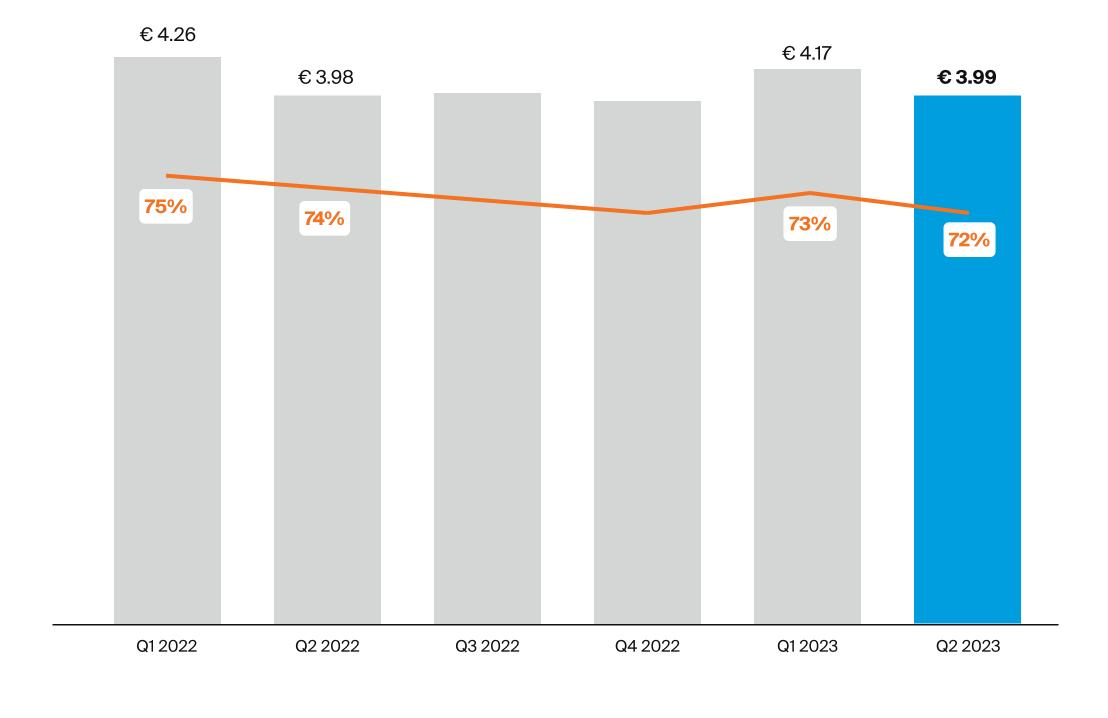
Interest income (m EUR)



^{*} excl. effects resulting from releasing provisions for long-term, variable compensation (Stock Appreciation Rights Plan, SARs)



Commission per Transaction



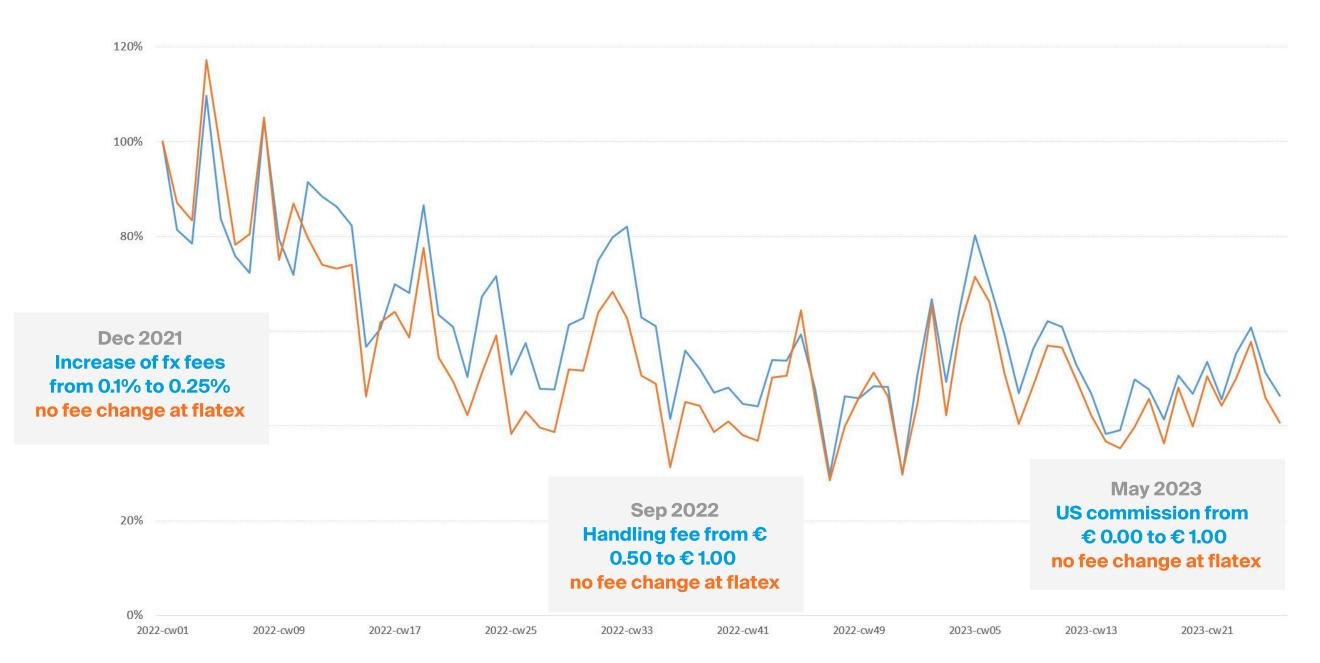
- Lower share of "High revenue transaction" due to overall lower trading activity, increasing relative weight of low priced ETF and saving plans
- Monetarization supported by increased DEGIRO handling fees (+0.50 €) in September 2022 and adjustment of commissions at DEGIRO in mid-May 2023

 Share of "High revenue transactions" (Cash products, incl. stocks, bonds, etc.)



Low price elasticity proven

Indexed trading of US stocks at flatex and DEGIRO



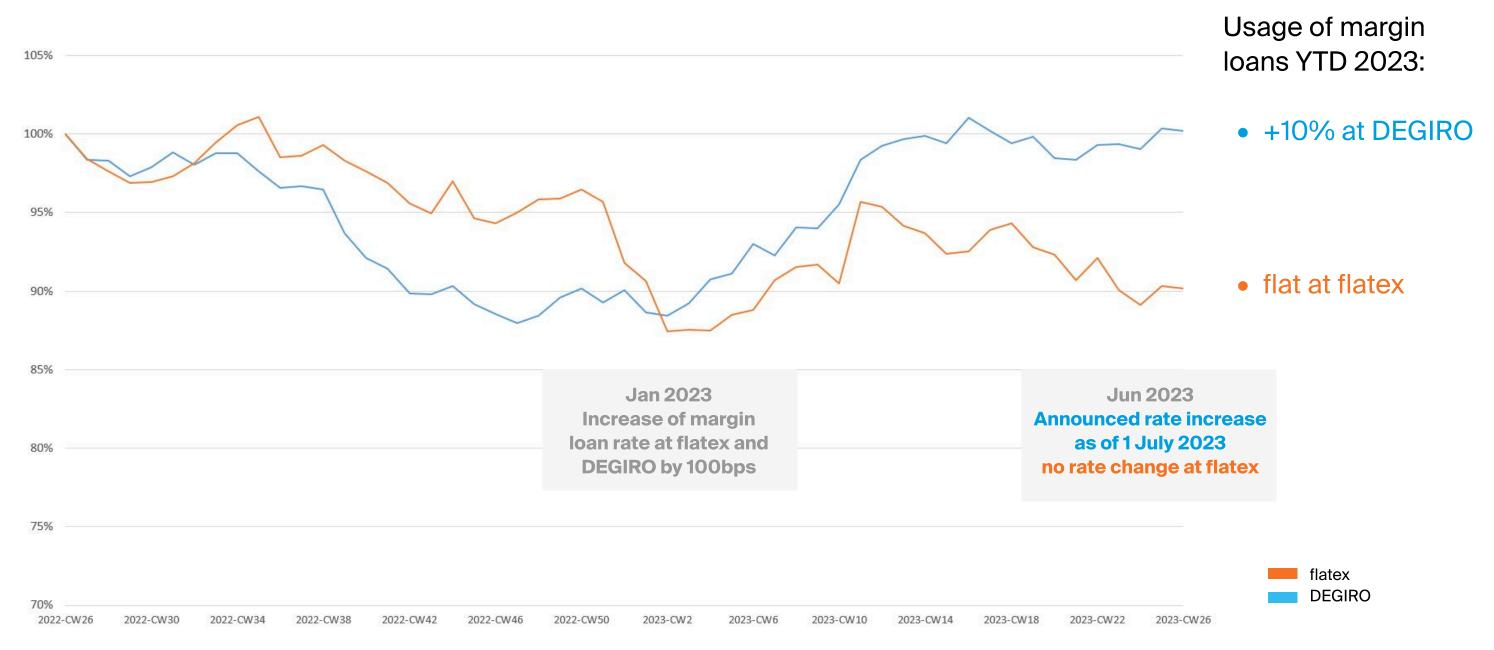
Parallel
development of
trading activity in US
stocks at DEGIRO
and flatex for 18
months, despite
three price
adjustments at
DEGIRO (none at
flatex)





No visible impact on the margin loan side either

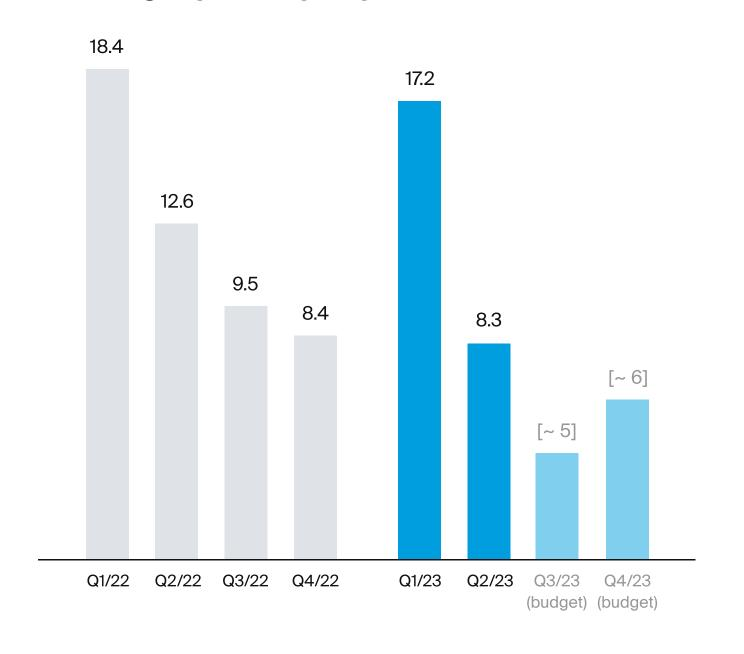
Indexed usage of margin loans at flatex and DEGIRO, last 12 months to July 2023

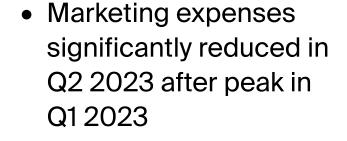




Marketing aligned with market environment

Marketing expenses per quarter in € m





31.0

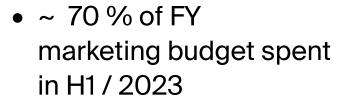
17.9

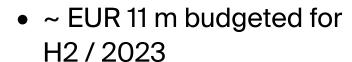
H1/22 H2/22

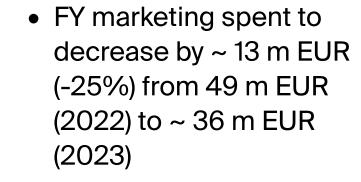
25.5

H1/23 H2/23

(budget)







• Further significant decrease in 2024



H1 / 2023 impacted by approx EUR 9 million of one-time effects

Personnel

• EUR 3.3 m one-time inflation compensation payment in Q1 2023

Marketing

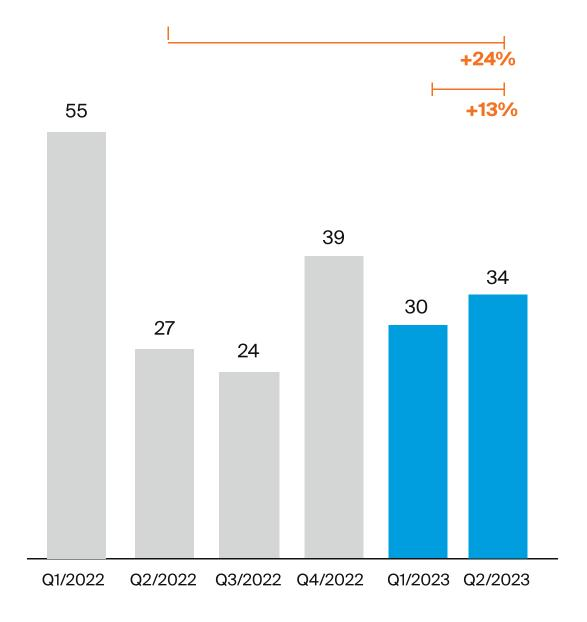
• additional expenses due to Sevilla FC winning the Europa League in Q2 2023

Other

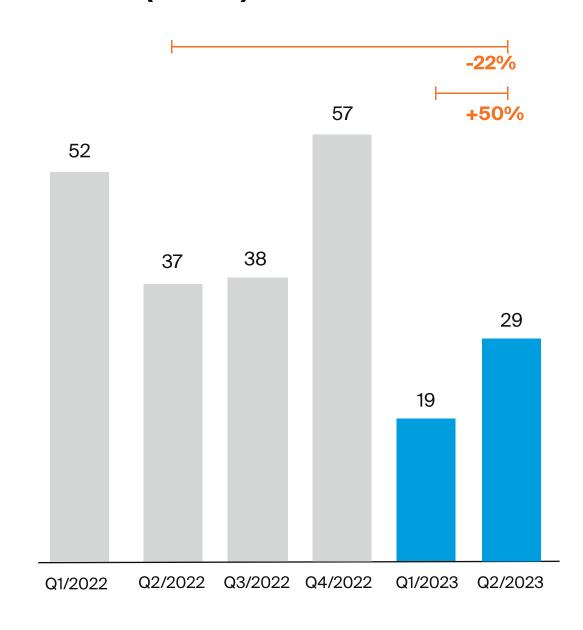
- EUR 1.1 m BaFin fine for misdemeanor procedure in Q1 2023
- EUR 4 m fine prepayment in Italy based on competitor's claim at the Competition Authority in Q2 2023; legally challenged with high probability to win

EBITDA development

Adj.* EBITDA (m EUR)



EBITDA (m EUR)



^{*} excl. effects resulting from building/releasing provisions for long-term, variable compensation (Stock Appreciation Rights Plan, SARs)



Guidance confirmed - Assumptions updated

Guidance

- Adj. Revenues of ~ EUR 380 m
- Adj. EBITDA margin > 40 %
- Adj. EBT margin > 30 %

Assumptions

- Customer account growth 1.5x-2.0x ahead of peers
- 58 m settled transactions
- Commission/transaction of ~ 4.15 EUR
- Av. interest rate on Margin Loans in H2/2023 of ~ 5%
- Av. interest rate on remaining Cash under Custody of 3.5%
- COGS to benefit from mix (higher share of interest income)
- OpEx impacted by one-time effects
- Marketing in H2 2023 to be around EUR 11 m

Implied P&L 2023 (vs. Feb 2023 assumptions)

Commission Income	~ € 240 m (265 m)
Interest Income	€~125 m (100 m)
Other Income	€ ~ 15 m (15 m)
Total revenues	€ 380 m (380 m)
COGS	~ 16 % (17-19%)
OpEx	~ € 165 m (150-160 m)
Adj. EBITDA margin	> 40 % (> 40 %)
Adj. EBT margin	> 30 % (> 30 %)



Adj. EBITDA expected to increase by ~ 30 % in H2/2023 (vs. H1/2023)

ACTUAL P&L H1/2023		
Commission Income	€121 m	
Interest Income	€ 59 m	
Other Income	€ 9 m	
Total revenues	€189 m	
COGS	15.6 %	
OpEx (excl. SARs, incl. ~ € 9 m one-offs)	€ 95 m	
Adj. EBITDA	€ 64 m	
Adj. EBITDA margin	34%	
Adj. EBT margin	25%	

Commission Income	~€120 m
Interest Income	~ € 66 m
Other Income	~ € 6 m
Total revenues	~ € 192 m
COGS	~ 16 %
OpEx	~ € 70 m
Adj. EBITDA	~ € 89 m
Adj. EBITDA margin	~ 47%
Adj. EBT margin	~38%

Revenues

 Lower number of trades compensated by increased monetarization

(H2/2023 level of ~ EUR 4.20)

 Interest income benefits from steady cash inflows, rising interest rate levels

(at least 3.5 % depository rate) and

increased margin loan rate

(average margin loan rate of ~ 5%)

OpEx (excl. SARs)


H2 (forecast) vs H1:

- Marketing: EUR 15 m less
- non-recurring: EUR 9 m less



FLATEXDEGIRO AG | 25 JULY 2023

H12023 PRELIMINARY RESULTS





Contact

Achim Schreck

flatexDEGIRO AG

Head of IR and Corporate Communications

Mobile: +49 160 9277 4570

Phone: +49 69 4500 01 1700

Mail: achim.schreck@flatexdegiro.com

Address: Omniturm, Große Gallusstraße 16-18

60312 Frankfurt/Main, Germany

Website: www.flatexdegiro.com

flatexDEGIRO AG Preliminary Results - H1 2023



